

LTBRZ3-C-W-20-PH | DATASHEET

LED bar light with integrated driving electronics, 300 mm length, continuous, white 6500 K, 20° lens, with horizontal polarizing sheet













SPECIFICATIONS

Lighting specifications

| Illumination area width | (mm) | 295 |
|------------------------------|---------------------|---------------|
| Illumination area height | (mm) | 25 |
| Emission angle | (°) | 20 |
| Number of LEDs | | 12 |
| Light color, peak wavelength | | white, 6500 K |
| Spectral FWHM | (nm) | - |
| Illuminance ¹ | (klux) | n.a. |
| Irradiance ¹ | (W/m ²) | - |
| Diffuser | | yes |
| Polarization film | | horizontal |

Electrical specifications

| Supply voltage ² | (V) | 24 |
|-----------------------------|------|-------------------|
| Peak power consumption | (W) | 18 |
| Operating mode | | Continuous |
| Daisy chain | | no |
| Max continuous current | (A) | 0.750 |
| Max pulse current | (A) | - |
| Minimum Ton | (µs) | 1000 |
| Maximum Ton | (ms) | - |
| Max duty cycle | (%) | 100 |
| Input connector | | M12, 5 pins, male |
| Output connector | | - |
| Cables ³ | | CBLT014, CBLT015 |

KEY ADVANTAGES

Integrated constant current driving electronics

Daisy-chain option

Easily connect up to 6 lights together.

Wide selection

295x25 mm active area. Available in red, white, green blue and Infrared

5-pin M12 connector

Compact lightweight design with reduced thickness (33 mm)

The LTBRZ3 series consists of high intensity LED bar lights with integrated constant current driving electronics that can be used in a wide variety of general purpose machine vision applications both as front lights or as backlights.

Mechanical specifications

| Width | (mm) | 307 |
|-----------------|------|----------------------|
| Height | (mm) | 66 |
| Thickness | (mm) | 33 |
| Mass | (g) | 400 |
| Clamping system | | 4x M5 threaded holes |

Environment

| Operating temperature | (°C) | 0-40 |
|-----------------------------|------|-----------------------|
| Storage temperature | (°C) | 0-50 |
| Operating relative humidity | (%) | 20-85, non condensing |
| IP rating | | IP40 |
| Installation | | Indoor use only |

Eye safety

Risk group (CEI EN 62471:2010) Risk group 1

- ¹ Measured at 200 mm for models with lenses. Measured at emitting surface for backlight models.
- 2 Tolerance \pm 5 %
- ³ Not included. Must be ordered separately

COMPATIBLE PRODUCTS

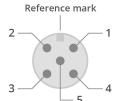
Full list of compatible products available here.



A wide selection of innovative machine vision components.

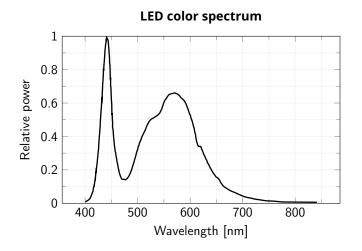


INPUT CONNECTOR PINOUT

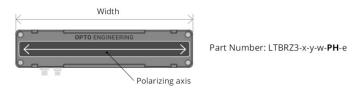


| Pin | Function | Cable color |
|-----|----------------------------|---------------|
| 1 | +24Vdc | Brown |
| 2 | NPN | White |
| 3 | GND | Blue |
| 4 | PNP | Black |
| 5 | Analogue dimming(0-10V) | Grey or green |

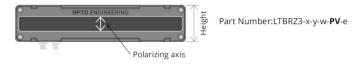
Device side



OPTIONAL POLARIZING SHEETS



PV with vertical linear polarizer. Polarizing axis parallel to the active area height.



PH with horizontal linear polarizer. Polarizing axis parallel to the active area width.